# Periodic Table Basics

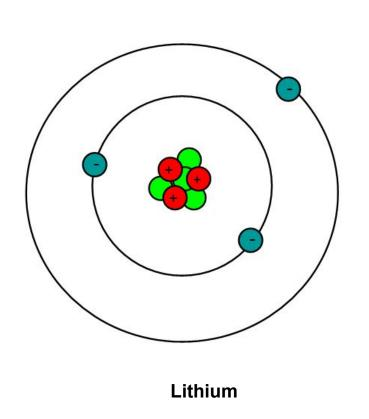
(find a trusted partner)

## **Directions**

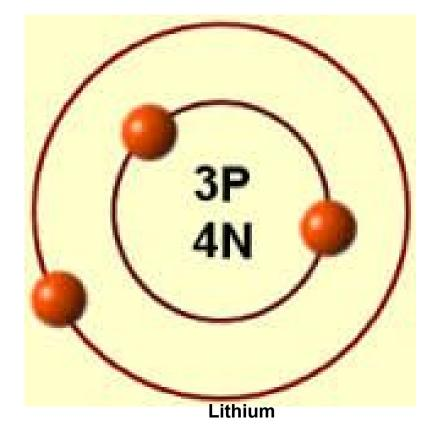
#### You will:

- follow the directions on packet
- fill in <u>all</u> information for each element on the model sheet
- use APEMAN and your labeled Periodic Table
- draw Bohr models for each element
- make sure to color boxes correctly with colored pencils (not markers)

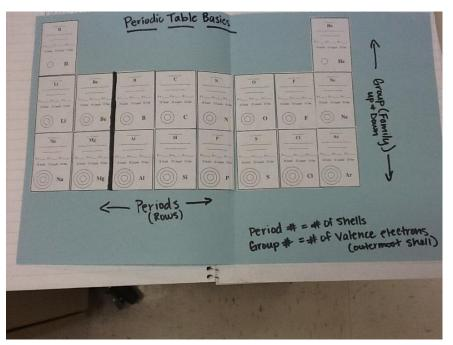
## How to draw your models




or



## Glue your finished product onto construction paper. This will give you more room to label.





### **Reminders:**

Don't rush through your work. This is a major grade.

Use your labeled Periodic Table notes and APEMAN to help with this activity.

